

Self-Propelled Articulating Booms

Z°-45/25J DC

Specifications

Models	Z-45/25J DC	
Measurements	US	Metric
Working height maximum*	51 ft 9 in	15.94 m
Platform height maximum	45 ft 9 in	13.94 m
Horizontal reach maximum	25 ft 1 in	7.65 m
Up and over clearance maximum	23 ft 9 in	7.24 m
▲ Platform length	2 ft 6 in	0.76 m
A Platform width	6 ft	1.83 m
A Height - stowed	6 ft 7 in	2.00 m
▲ Length - stowed	22 ft 5 in	6.83 m
<u>▲</u> Width	5 ft 10.3 in	1.79 m
▲ Wheelbase	6 ft 8 in	2.03 m
♠ Ground clearance - center	9.5 in	0.24 m

Productivity

Lift capacity	500 lb	227 kg	
Platform rotation	160°		
Vertical jib rotation	135°		
Turntable rotation	355° non-continuous		
Turntable tailswing	zero		
Drive speed - stowed	3.0 mph	4.8 km/h	
Drive speed - raised**	0.61 mph	1.0 km/h	
Gradeability - stowed***	30%		
Tilt sensor activation	front to back: 2.5° and side to side: 4.5°		
Turning radius - inside	6 ft	1.8 m	
Turning radius - outside	14 ft	4.27 m	
Controls	24V DC proportional		
Tires	9 x 14.5 in		

Power

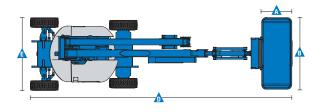
Power source - DC Power source - Bi-Energy	48V DC (eight 6 V	48V DC (eight 6 V batteries, 350 Ah capacity) 48V DC (eight 6 V batteries, 350 Ah capacity) with 13.3hp (9.9kW) Kubota T4f Z482 diesel driven alternator	
Auxiliary power unit	24V DC		
Hydraulic tank capacity	8 gal	30.3 L	
Fuel tank capacity- Bi-Energy	9 gal	34.1 L	

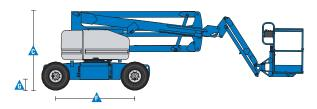
Weight****

DC	16,315 lb	7,400 kg

Standards Compliance

ANSI A92.20, CSA B354.6, EN 280, AS 1418.10





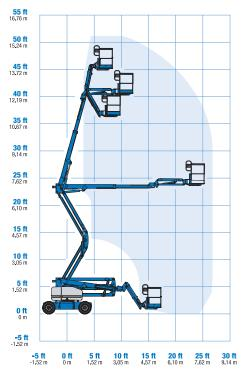
- * The metric equivalent of working height adds 2 m to platform height. U.S. adds 6 ft to platform height.

 *** In lift mode (platform raised), the machine is designed to operate on firm, level surfaces only.

 **** Gradeability applies to driving on slopes. See operator's manual for details regarding slope ratings.

 ***** Weight will vary depending on options and/or country standards.

Range Of Motion Z-45/25J





Self-Propelled Articulating Booms

Z°-45/25J DC

Features

Standard Features

Measurements

Z-45/25J

- 51 ft 9 in (15.94 m) working height
- 25 ft 1 in (7.65 m) horizontal reach
- 22 ft 1 in (6.73 m) up and over clearance
- Up to 500 lb (227 kg) lift capacity

Productivity

- Articulating 5 ft (1.52 m) jib boom
- Self-leveling platform
- Hydraulic platform rotation
- Proportional joystick controls
- Thumb rocker steer
- Drive enable
- AC power to platform
- Horn
- Hour meter
- Tilt alarm
- Zero tailswing
- 355° non-continuous turntable rotation
- Entry toeboard
- Lift Guard[™] Contact Alarm
- Dual parallelogram for vertical wall tracking
- Lift Connect[™] Telematics
- Lift Tools[™] Work Tray
- Platform load sense

Power

- 48V deep cycle battery pack
- 24V DC auxiliary power
- Universal 30A battery smart charger

Easily Configured To Meet Your Needs

Platform Options

- Steel 6 ft (1.83 m) dual entry with side swing gate (standard)
- Steel 3 ft 10 in (1.17m) with sliding mid-rail

Power

• 48V DC (eight 6V 350 Ah batteries)

Drive

2WD

Tire Options

- Industrial foam-filled (standard)
- Industrial non-marking foam-filled



Options & Accessories

Productivity

- Lift Guard Platform Mesh Half
- · Platform top auxiliary rail
- Air line to platform
- Specialty hydraulic oil (fire resistant or biodegradable)
- Aircraft protection package*
- Pipe cradle (pair)**
- Alarm package
- Light package
- Lockable platform control box cover
- Tow package
- Operator Protective Structure**
- Fall Arrest Bar
- Florescent tube caddy**
- Lift Tools Expo Installer**

Power

- AGM batteries
- EE UL583 Fire Protection rating
- Battery charge indicator-BCI
- Low voltage interrupt with BCI
- 800 watt inverter

Genie United States

6464 185th Ave. NE Redmond, WA 98052

Telephone +1 (425) 881-1800 Toll Free in USA/Canada +1 (800)-536-1800

Fax +1 (425) 883-3475

Distributed By:

Effective Date: February, 2020. Product specifications and prices are subject to change without notice or obligation. The photographs and/or drawings in this document are for illustrative purposes only. Refer to the appropriate Operator's Manual for instructions on the proper use of this equipment. Failure to follow the appropriate Operator's Manual when using our equipment or to otherwise act irresponsibly may result in serious injury or death. The only warranty applicable to our equipment is the standard written warranty applicable to the particular product and sale and we make ale and we make, express or implied. Products and services listed may be trademarks, service marks or trade names of Terex Corporation and/or their subsidiaries in the USA and many other countries. Terex, Genie and AWP are registered trademarks of Terex Corporation or its subsidiaries. © 2020 Terex Corporation.

Z45DC/BI 0210L. Part No. 109361 WWW.geniellift.com

^{*} Reduces platform capacity to 440 lb
** Available through aftermarket parts only